COURSE SYLLABUS

COURSE TITLE: POFI 2340-151 Advanced Word Processing--Online

Online Disclaimer: This is to notify you that materials you may be accessing

in chat rooms, bulletin boards or unofficial Web pages are not officially sponsored by South Plains College. The United States Constitution rights of free speech apply to all members of our community regardless of the medium used. We disclaim all liability for data, information or

opinions expressed in these forums.

SEMESTER/YEAR: Fall 2023, August 28-December 11

INSTRUCTOR: Patricia Dennis

OFFICE & PHONE: Lubbock Career & Technical Center

3907 Avenue Q Lubbock, TX 79412

Room 120F 806-716-4638

E-MAIL ADDRESS: pdennis@southplainscollege.edu

OFFICE HOURS:

MONDAY	TUESDAY	WEDNESDAY	THURSDAY	FRIDAY	ROOM
By Appointment		By Appointment	1-4 PM	10 AM-12 PM	Lubbock Center Room 120F
	1-4 PM			Other Times by Appointment	

COURSE DESCRIPTION:

This course involves in-depth coverage of Microsoft Word 2021/365 focusing on business applications. You will create, save, retrieve, edit and print a variety of documents. This skill will be valuable to you throughout your lifetime because using a word processor is a key component of many jobs—and an important skill to use in your everyday life!

COURSE GOAL: To help students obtain proficiency in using advanced word processing software features.

LEARNING OUTCOMES (C1, C5, C6, C7, C8, C18, C19, C20)

The student will be able to:

Chapter 7: Creating Word Macros and Modifying Document Components				
Project 7A: Career Expo	Objective 1	Create Macros		
	Objective 2	Run Macros		
	Objective 3	Edit a Macro in the Visual Basic Editor		
	Objective 4	Use a Built-in Word Macro		
Project 7B: Park Brochure	Objective 5	Modify the Layout of a Document		
	Objective 6	Format Graphic and Text Elements in a Word Document		
Chapter 8: Creating	Merged D	ocuments		
Project 8A: Customer	Objective 1	Merge a Data Source and a Main Document		
Letters	Objective 2	Use Mail Merge to Create Envelopes		
Project 8B: Cruise	Objective 3	Edit and Sort a Data Source		
Postcards	Objective 4	Match Fields and Apply Rules		
	Objective 5	Create a Data Source and a Directory		
Chapter 9: Creating	Forms, C	ustomizing Word, and Preparing Documents for		
Review and Distrib	ution			
Project 9A: Survey Form	Objective 1	Create a Customized Form		
	Objective 2	Convert Text to a Table and Insert Content Controls in a Table		
	Objective 3	Modify and Protect a Form		
	Objective 4	Complete a Form		
Project 9B: Moving Agreement	Objective 5	Create a Custom Ribbon Tab		
	Objective 6	Create Style, Color, and Font Sets		
	Objective 7	Convert a Table to Text		
	Objective 8	Prepare a Document for Review and Distribution		
Chapter 10: Workin	g with Lon	g Documents		


Project 10A: Autumn Schedule	Objective 1	Create a Master Document and Subdocuments
	Objective 2	Objective 2 Manage a Master Document and Subdocuments
	Objective 3	Navigate and Inspect the Master Document
	Objective 4	Create and Modify Headers and Footers
Project 10B: Reference	Objective 5	Create an Index
Guide	Objective 6	Create a Table of Contents
	Objective 7	Create a Table of Figures
	Objective 8	Control the Flow and Formatting of Pages and Text

GENERAL INFORMATION

Required Text and other Materials

TexBook Program: This course is in the SPC TexBook program, so you do not need to purchase a textbook or access code for this course.

- What is TexBook? The required textbook/digital content for this course is available to you in Blackboard from the first day of class. The charge for the textbook/digital content is the lowest price available from the publisher and bookstore and is included in your tuition.
- How do I access my TexBook? Your course material is in your Blackboard course from the first day of class. Access to your course material is provided either by VitalSource or other links inside your Blackboard course. VitalSource (and many publisher's) eBook features include the ability to hear to



- many publisher's) eBook features include the ability to hear the text read aloud, highlight, take notes, create flash cards, see word definitions, build study guides, print select pages, and download 100% of the book for offline access.
- **Help with TexBook issues and support:** check with your professor or visit: https://support.vitalsource.com/hc/en-us/requests/new (available 24/7 via chat, email, phone, and text)
- **Opting out of TexBook:** Participating in TexBook is not mandatory, and you can choose to opt out. However, by opting out you will lose access to the course textbook/digital content and competitive pricing, and you will need to purchase the required course material on your own. If you drop the class or opt-out before the opt-out deadline, the TexBook fee will be automatically refunded to your SPC account. The opt-out deadline for Fall and Spring is the twelfth class day. The opt-out deadline for shorter terms varies between the second and third class day.

*Please consult with your professor before deciding to opt-out. If you still feel that you should purchase the course textbook/materials on your own, send an **opt-out email** to **pwells@texasbook.com**. Include your first name, last name, student ID number, and the course you are opting out of. Once you have been opted-out, you will receive a confirmation email. If you need assistance with the process, contact the SPC Bookstore:

Email: pwells@texasbook.com / **Phone**: 806-716-2097 **Email**: agamble@texasbook.com / **Phone**: 806-716-4610

Students do not have to purchase a separate textbook or access card for this course. However, if a hardcopy of the text is wanted, you may buy one through Pearson. The following link is provided in your BB course and below.

https://www.pearson.com/en-us/subject-catalog/p/go-microsoft-365-word-2021/P20000007317/9780137679454

You will need a flash drive on which to save your files or you may use **One Drive** (recommended).

IMPORTANT NOTE ABOUT OBTAINING YOUR MATERIALS: IF YOU OBTAIN COURSE MATERIALS FROM A SOURCE OTHER THAN THE SPC BOOKSTORES, WE WILL NOT BE ABLE TO ASSIST YOU IF THE MATERIALS ARE NOT APPROPRIATE FOR THE COURSE. Courses in technology-related fields commonly require access codes for technology-based learning and assessment systems such MyLabIT. ISNBs for textbooks about and that include technology are regularly updated for relevance by the book publisher; ISBNs you find at non-instructor approved sources may not be the ISBN required by your instructor. Thus, we can only guarantee that new materials obtained according to the information in this document—and obtained just prior to the beginning of the term—will work for the course.

Flash Drive on which to save your files. You may also use One Drive.

Computer Requirements

Course Software Information







You will use three different software programs in this course:

- 1. **MyITLab** from the textbook publisher Pearson
- 2. Microsoft Word 2019 for PCs
- 3. **Blackboard** the LMS (Learning Management System) used by South Plains College

It is the responsibility of the student to make sure that he/she has the necessary computer resources, skills, and prerequisite to take this class. You MUST use Microsoft Office 2019/365 since all work is based on this software. You can download this software from https://office.com. Although we primarily use Word 2019/365, a few assignments utilize Excel and Access.

In order to access the course, a Web browser is necessary. **Chrome** is strongly recommended. **You will need to allow pop-ups for the MyITLab site.**

Block or allow pop-ups in Chrome

By default, Google Chrome prevents pop-ups from automatically appearing and cluttering your screen. You can turn the pop-up blocker on or off. When it's on and a pop-up is blocked, the address bar will show a pop-up blocker icon.

Turn pop-ups on or off

To block or allow pop-ups on your mobile device:

- 1. Open the Chrome menu .
- 2. Touch **Settings**.
- 3. Touch Site settings.
- 4. Touch **Pop-ups** and then turn them on or off.

To block or allow pop-ups on your computer:

- 1. In the top-right corner of Chrome, click the Chrome menu \equiv .
- 2. Select **Settings**.
- 3. Click **Show advanced settings**.
- 4. Under "Privacy," click the **Content settings** button.
- 5. Under "Pop-ups," select **Do not allow any site to show pop-ups** (recommended) or Allow all sites to show pop-ups.

Unable to stop unwanted pop-ups?: If the directions above do not work, there may be an unwanted program installed on your computer causing pop-ups. Learn how to get rid of unwanted programs.

Using a Chrome device at work or school? Your network administrator might configure the pop-up blocker for you, in which case you can't change this setting yourself. Learn about using a managed Chrome device

Block or allow pop-ups for a specific site

To manually allow pop-ups from a site:

- 1. At the end of the address bar, click the pop-up blocker icon .
- 2. Click the link for the pop-up window you'd like to see.
- 3. To always see pop-ups for the site, select "Always show pop-ups from [site]." The site will be added to the exceptions list, which you can manage in the Content Settings dialog.

To always allow pop-ups from a particular site:

- 1. In the top-right corner of Chrome, click the Chrome menu \equiv .
- 2. Select **Settings**.
- 3. Click **Show advanced settings**.
- 4. Under "Privacy," click the **Content settings** button.
- 5. Under "Pop-ups," click Manage exceptions.

Internet Explorer (IE) should not be used.

Note: All SPC campuses have computer labs which may be used by students who are enrolled in this class.

Internet Access

The computer you are using must be able to connect to the Internet and allow you to browse the World Wide Web. E-mail access is required to communicate with your instructor. To test for the ability to browse the Web, a computer must be able to visit these sites:

http://www.southplainscollege.edu https://southplainscollege.blackboard.com www.myitlab.com

Anti-virus Software: Please make sure that your computer has an up-to-date anti-virus software program installed.

NOTE: If you do not have the appropriate software, you may download it from Microsoft at https://office.com.

GENERAL INFORMATION

Smoking is not allowed in any SPC facility. **Food or drinks** will be allowed in designated areas only and not permitted in classrooms, laboratories, library, shops, elevators, etc. **No cell phones are allowed in the classroom since they disrupt the learning environment.** Your cooperation is certainly appreciated and will benefit the overall learning environment.

Course Structure

You will access course information and respond to me through the use of the Internet. Blackboard and Pearson's **MyLabIT** are used to deliver and manage this course. Please take a moment to read over the information at the Blackboard site before you get started. If the online environment is new to you or if you have problems of any nature, please do not let yourself become overwhelmed or spend hours of your time trying to figure out how to access something. You have many sources available to you for help. You can contact me by e-mail, telephone, or come by my office.

Attendance Policy

The grade of "F" will be assigned to a student as an earned grade in regard to the learning objectives of a course. A student who does not meet the attendance requirements of a class as stated in the course syllabus, and does not officially withdraw from that course by the official census date of the semester, may be administratively withdrawn from that course and receive a grade of "X" as determined by the instructor. An "F" will not be assigned to any student administratively withdrawn from this course for non-attendance. It is the student's responsibility to be aware of that policy.

An "F" may be assigned to a student in the case of academic dishonesty and/or plagiarism at the discretion of the instructor, as clearly defined in the course syllabus, due to the severity of the student's actions and disregard for the learning objectives of the course.

Should a student, for any reason, delay in reporting to a class after official enrollment, absences will be attributed to the student from the first-class meeting.

Students who enroll in a course but have never attended by the official census date, as reported by the faculty member, will be administratively dropped by the Office of Admissions and Records.

It is the student's responsibility to verify administrative drops for excessive absences. If it is determined that a student is awarded financial aid for a class or classes in which the student never attended or participated, the financial aid award will be adjusted in accordance with the classes in which the student did attend/participate, and the student will owe any balance resulting from the adjustment.

Even though this is an online class, students still have to access the course on a regular basis. The Blackboard software used to manage this online course tracks student logins, tracking when and where the student has been in the course. Accessing this course on a regular basis is extremely important in order to meet the objectives of this course. You will feel more at ease with the materials if you stay in touch with what is going on. **You will need to check your SPC e-mail at https://office.com.**

Minimum log in for the course is at least three (3) days per week. However, I recommend checking in once a day if possible for announcements. I can see how many times you log in!

You may work on this class 24/7. That's the advantage of an online class. Students are expected to log in to Blackboard and MyLabIT at least three times a week. Remember, you can work on this class 24/7.

Withdrawal Policy

It is the student's responsibility to verify administrative drops for excessive absences through MySPC using his or her student online account. If it is determined that a student is awarded financial aid for a class or classes in which the student never attended or participated, the financial aid award will be adjusted in accordance with the classes in which the student did attend/participate and the student will owe any balance resulting from the adjustment.

If for any reason the student is unable to complete the course requirements, it is the student's responsibility to initiate their own withdrawal by the drop date for the semester. If your grade is below 60 on the date you drop, you will receive an F in the course. An administrative drop by the instructor in this course will, in most cases, result in the student receiving an "F" (not an "X"). The last day for students to drop the course is Thursday, November 30. However, always talk to your instructor before dropping.

COVID INFORMATION

COVID-19

If you are experiencing any of the following symptoms, please do not attend class and either seek medical attention or get tested for COVID-19.

- Cough, shortness of breath, difficulty breathing
- Fever or chills
- Muscles or body aches
- Vomiting or diarrhea
- New loss of taste and smell

Please also notify DeEtte Edens, BSN, RN, Associate Director of Health & Wellness, at dedens@southplainscollege.edu or 806-716-2376

SPC will follow the recommended 5-day isolation period for individuals that test positive.

a. Please note that day 0 is the date of positive test. Day 1 begins the first full day after the date of positive result.

COVID reporting

- a. Please have students and employees notify DeEtte Edens if they have tested positive to verify dates before returning to class or work.
- b. The home tests are sufficient but students need to submit a photo of the positive result. The date of test must be written on the test result and an ID included in the photo. If tested elsewhere (clinic, pharmacy, etc.), please submit a copy of the doctor's note or email notification. Results may be emailed to DeEtte Edens, BSN, RN at dedens@southplainscollege.edu.
- c. A student is clear to return to class without further assessment if they have completed:

The 5-day isolation period, symptoms have improved and they are afebrile for 24 hours without the use of fever-reducing medication.

3. Please instruct students and employees to communicate with DeEtte Edens <u>prior</u> to their return date if still symptomatic at the end of the 5-day isolation.

Exposed individuals will not be required to quarantine. If exposed, SPC does request individuals closely monitor themselves. If an individual does become symptomatic, please do not attend class or work and be tested. **Academic Integrity – Read Carefully!**

It is the aim of the faculty of South Plains College to foster a spirit of complete honesty and a high standard of integrity. The attempt of any student to present as his or her own any work which he or she has not honestly performed is regarded by the faculty and administration as a most serious offense and renders the offender liable to serious consequences, possibly suspension. **This means all work you complete for this class is identified by the MyLabIT access code.** Work copied from another student will be flagged and both students will receive zeroes for their work. Students should refer to the SPC General Catalog policy regarding consequences for cheating and plagiarism.

Student Conduct

Rules and regulations relating to the students at South Plains College are made with the view of protecting the best interests of the individual, the general welfare of the entire student body and the educational objectives of the college. A high standard of conduct is expected of all students. Student should refer to the SPC General Catalog policy regarding student conduct.

Grading Policy

Simulation Training—5 attempts—best overall grade		
Simulation Exams—3 attempts—best overall grade		
MOS Quizzes3 attempts—best overall grade		
End of Chapter Quizzes—3 attempts—best overall grade		
MOS Review using GMetrix	15%	
Grader Projects—3 attempts—best overall grade		
Capstone Project (Final)—3 submissions accepted for the capstone		
project over Chapters 7-12.		
NOTE: You must take the MOS Certification Exam. If you receive a 70% or	20%	
above, you will be exempt from the Capstone Project (final) and receive a		
100.		

Make sure you complete the problems in the order they are presented. It is especially important to finish the book projects and simulations before you attempt the grader

and capstone project.

Final grades will be based on the following grading scale:

90-100=A, 80-89=B, 70-79=C, 60-69=D, Below 60=F

Your grades will be found in the Blackboard grade book.

Assignment Policy

Assignments will be shown in MyLabIT. **Problems that are not turned in will be assigned a grade of 0. All deadlines will be on Sunday night at 11:59 PM.** I do not accept late work after this deadline.

Communication with instructor

- 1. Log in at least **three (3)** times a week (minimum). I recommend daily logins.
- 2. Check for announcements/mail in Blackboard—this is your responsibility. If you don't check in frequently, you may miss important information regarding your schedule, work, or grades.
- 3. **Start work early in each week.** Don't wait until the due date to start your work. When you do, something always happens like an illness or an unexpected problem. Remember, no time extensions can be given.
- 4. Communication with your instructor can be by phone (806-716-4638) or by SPC e-mail (pdennis@southplainscollege.edu). Always identify yourself with your full name as well as the course name and number in the subject line when contacting me. I have many students!
- 5. I do not use the messaging tool and will not respond to messages.
- 6. You will need to check your SPC e-mail at your new 365 email account (student1234@southplainscollege.edu.

NEW SPC E-Mail Instructions

- 1. Navigate to https://office.com and select Sign In
- 2. Username: <u>MySPCusername@southplainscollege.edu</u> (please note the @students has been dropped)
- 3. Password: Your MySPC/Blackboard password
- 4. Select **Outlook** to check your new SPC email!

POFI 2340.151 – Advanced Word Processing (Online) Outline and Assignment Sheet for Fall 2023

(See Course Content in Blackboard for Specific Assignments)

16 Semester Weeks	Specific Assignment Instructions are posted with
16 Semester Weeks	each assignment in MyLabIT.
	Complete HW assignment found on last page of the
Week 1 (Due Tuesday,	syllabus)
9/5/23)	Chapter 7 Creating Word Macros and Modifying
	Document Components—See Course Content in BB
Week 2 (Due Sunday,	Chapter 7 Creating Word Macros and Modifying
9/10/23)	Document Components—See Course Content in BB
Week 3 (Due Sunday,	Chapter 8 Creating Merged Documents—See Course
9/17/23)	Content in BB
Week 4 (Due Sunday,	Chapter 8 Creating Merged Documents—See Course
9/24/23)	Content in BB
Wash 5 (Dee Seedon	Chapter 9 Creating Forms, Customizing Word, and
Week 5 (Due Sunday,	Preparing Documents for Review and Distribution—
10/1/23)	See Course Content in BB
Wook 6 (Due Sunday	Chapter 9 Creating Forms, Customizing Word, and
Week 6 (Due Sunday,	Preparing Documents for Review and Distribution—
10/8/23)	See Course Content in BB
Week 7 (Due Sunday,	Chapter 10 Working with Long Documents—See
10/15/23)	Course Content in BB
Week 8 (Due Sunday,	Chapter 10 Working with Long Documents—See
10/22/23)	Course Content in BB
Week 9 (Due Sunday,	MOS REVIEW Grader Projects—See Course Content
10/29/23)	in BB
Week 10 (Due Sunday,	GMETRIX (Word Associate 2021 Skill Review 1)—
11/5/23)	Must make at least a 90 in testing mode
Week 11 (Due Sunday,	GMETRIX (Word Associate 2021 Skill Reviews 2 &
11/12/23)	3)—Must make at least a 90 in testing mode
Week 12 (Due Sunday,	GMETRIX (Word Associate 2021 Practice Exams 1 &
11/19/23)	2)—Must make at least a 90 in testing mode
(C)	



Thanksgiving Break = Wednesday, November 22 - Friday, November 24, 2023

Week 13 (Due Monday, GMETRIX (Word Associate 2021 Concept Reviews 1

11/27/23)	& 2)—Must make at least a 90 in testing mode	
Last Day to drop a Fall course at SPC = Thursday, November 30, 2023		
Week 14 (Due Sunday,	GMETRIX Review & MOS Exam	
12/3/23)	GMETRIX REVIEW & MOS EXAM	
Week 15 (Due Friday,	MOS EVAM	
12/8/23)	MOS EXAM	
Week 16 (Open Friday,	If MOS EXAM is not passed, you must complete the	
12/8/23 through Monday,	Capstone (Chapters 7-10)—See Course Content in	
12/11/23)	BB	

NOTE: This calendar may be adjusted by the instructor throughout the semester.

Pearson Student Troubleshooting Instructions and Refund Process

***Please use **Chrome** or Firefox with our products – it is recommended!

1.Log out of all open applications on the computer you are using (your school's websites, any Pearson accounts, etc.). Do not only close the applications, but make sure you are <u>completely logged out.</u>

- 2. Select a browser below to delete cached files (a.k.a., clear your cache) and cookies. Click on one of the links below to see instructions.
- Chrome: Delete Cached Files and Cookies
- · Safari: Delete Cached Files and Cookies (not recommended; do not support 12 & 13).
- Firefox: Delete Cached Files and Cookies
- Edge: Delete Cached Files and Cookies
- 3. Update your browser settings. Click on one of the links below to see instructions.
- · Chrome: Recommended Settings
- · Safari: Recommended Settings
- · Firefox: Recommended Settings
- Edge: Recommended Settings
- 4. Turn off pop up blockers. Click on one of the links below to see instructions.
- · Chrome: Turn Off Pop-Up Blockers
- · Safari: Turn Off Pop-Up Blockers
- · Firefox: Turn Off Pop-Up Blockers
- Edge: Turn Off Pop-Up Blockers
- 5. Restart your computer.

If the above does not work, then please fill out a tech support ticket here. https://support.pearson.com/getsupport/s/contactsupport

Additional Helpful Links:

Upgrade Temporary access to full

Refund Information (Online Purchase only)

Invalid Access Code

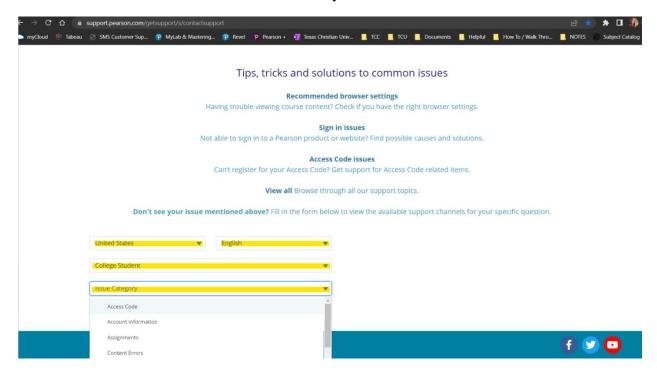
Lost Username or Password

Common Support Questions & Answers

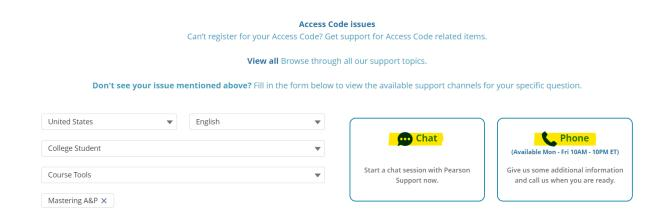
Refund Process (within 15 days of purchase).

Pearson Technical Support

Reach out to support via this link: <u>Student Support</u> Scroll to the bottom and fill out these drop-down boxes.



Once all the boxes have been filled in/answered, the boxes on the right pop up. I recommend to start a live chat.





Answers to Your Frequently Asked Questions About Using MyLabIT

What is MyLabIT?

The abbreviation *IT* (pronounced EYE-TEE) is commonly used in organizations to mean *Information Technology*. The IT Department is typically charged with managing all of the computer hardware and software in an organization.

MyLabIT (pronounced MY-EYE-TEE-LAB) is a web-based program where you can practice Microsoft Office applications, access exercises related to important computer concepts, and take tests that your instructor will assign. It is your online lab for learning about IT—Information Technology.

Am I required to purchase a textbook?

No, that's up to you. You receive an online version of the text when you participate in the Texbook program. You may buy a hard copy text through the publisher if that's what you want.

The MyLabIT support hotline number is 1-844-292-7016.

CAMPUS GUIDELINES

CHILDREN ON CAMPUS

Many of the students attending classes at South Plains College are also parents who value the opportunity to participate in higher education. Sometimes students are faced with the decision of whether to remain at home with their children, bring children with them to class, or be absent from class. The following guidelines address concerns for the safety of children on campus and provide for an environment conducive to learning:

- Students are not allowed to bring children to class and will be asked to leave in the interest
 of providing an environment conducive for <u>all</u> students enrolled in the class. Students are
 responsible for adherence to the attendance requirements set forth by the instructor in the
 course syllabus.
- Children may not be left unattended. In order to provide for the safety of children on campus, parents or other guardians are responsible for supervising children while utilizing services or conducting business on campus.
- 3. <u>Disruptive children will not be allowed to interfere with college business.</u> Parents or other guardians are responsible for supervising and controlling the behavior of children they have brought on campus.

Diversity Statement

In this class, the teacher will establish and support an environment that values and nurtures individual and group difference and encourages engagement and interaction. Understanding and respecting multiple experiences and perspectives will serve to challenge and stimulate all of us to learn about others, about the larger world and about ourselves. By promoting diversity and intellectual exchange, we will not only mirror society as it is, but also model society as it should and can be.

Disabilities Statement

Students with disabilities, including but not limited to physical, psychiatric, or learning disabilities, who wish to request accommodations in this class should notify the Disability Services Office early in the semester so that the appropriate arrangements may be made. In accordance with federal law, a student requesting accommodations must provide acceptable documentation of his/her disability to the Disability Services Office. For more information, call or visit the Disability Services Office at Levelland (Student Health & Wellness Office) 806-716-2577, Lubbock Centers (located at the Lubbock Downtown Center) 806-716-4675, or Plainview Center (Main Office) 806-716-4302 or 806-296-9611.

Non-Discrimination Statement South Plains College does not discriminate on the basis of race, color, national origin, sex, disability or age in its programs and activities. The following person has been designated to handle inquiries regarding the non-discrimination policies: Vice President for Student Affairs, South Plains College, 1401 College Avenue, Box 5, Levelland, TX 79336. Phone number 806-716-2360.

Title IX Pregnancy Accommodations Statement

If you are pregnant, or have given birth within six months, Under Title IX you have a right to reasonable accommodations to help continue your education.

To activate accommodations you must submit a Title IX pregnancy accommodations request, along with specific medical documentation, to the Health and Wellness Center.

request, along with specific medical documentation, to the Health and Wellness Center. Once approved, notification will be sent to the student and instructors. It is the student's responsibility to work with the instructor to arrange accommodations. Contact the Health and Wellness Center at 806-716-2529

or email <u>dburleson@southplainscollege.edu</u> for assistance.

Campus Concealed Carry Statement

Texas Senate Bill - 11 (Government Code 411.2031, et al.) authorizes the carrying of a concealed handgun in South Plains College buildings only by persons who have been issued and are in possession of a Texas License to Carry a Handgun. Qualified law enforcement officers or those who are otherwise authorized to carry a concealed handgun in the State of Texas are also permitted to do so. Pursuant to Penal Code (PC) 46.035 and South Plains College policy, license holders may not carry a concealed handgun in restricted locations. For a list of locations and Frequently Asked Questions, please refer to the Campus Carry page

at: http://www.southplainscollege.edu/campuscarry.php

Pursuant to PC 46.035, the open carrying of handguns is prohibited on all South Plains College campuses. Report violations to the College Police Department at 806-716-2396 or 9-1-1.

GENERAL SAFETY ON CAMPUS

South Plains College recognizes the importance of safety on campus. The protection of persons and property is a responsibility which we all share. Personal safety begins with the individual. The following guidelines are intended to assist you in protecting yourself and to encourage practices that contribute to a safe environment for our campus community.

- Never leave your personal property unsecured or unattended.
- Look around and be aware of your surroundings when you enter and exit a building.
- Whenever possible, avoid walking alone, particularly after dark. Walk to your vehicle with other class members or request that the Security Guard walk you to your car.
- When approaching your vehicle, keep your keys in your hand; look under your car and in the back seat and floorboard. Lock the doors as soon as you are inside your car.

FOOD AND DRINK IN CLASSROOMS

It is the policy of South Plains College not to permit food or drink in the classrooms or laboratories.

EMERGENCY INFORMATION

In case of emergency, contact the following numbers but DO NOT leave a voice mail message

894-9611, ext. 2338 - Levelland Campus 806-716-4677 - Lubbock Center

885-3048, ext. 2923 - Reese Center (mobile 893-5705)

FIRST ASSIGNMENT--Must be done before submitting any work.

After **thoroughly** reading the syllabus, send an external e-mail to me with the answers to the following questions:

- 1. When are weekly assignments due each week?
- 2. What is the last day to drop a class?
- 3. What percentage do Chapter exams count?
- 4. Where will you find all of your grades?
- 5. How often should you log in to BB for announcements?
- 6. What do you have to do if you don't have the correct software?
- 7. Which browser (Chrome, Internet Explorer, or Firefox) should be used for this course?
- 8. When should you start your work each week?
- 9. Tell me when you plan to do your work each week. It is very important to be organized and have a set time for your WP class.
- 10. How many times can you take a chapter exam before the deadline?
- 11. What information should you include in every e-mail that you send to me?
- 12. When will you take the MOS Certification exam?
- 13. What is the advantage of passing the MOS Certification Exam?

NOTE: To send the answers to these questions, you should click on the External E-Mail link on the blue menu on the course home page in BB.

Remember, if you have questions, you can call me at 716-4638 or e-mail me at pdennis@southplainscollege.edu.